

# HANDS-ON COURSE ON **MICROSURGICAL TECHNIQUES**

# Monday 10th February 2020

08.00-08.30 Participants registration

08.30-08.45 Introduction of the course M. Benazzo, R. Galzio

**Opening Lecture** 08.45-09.30 Facial nerve rehabilitation F. Biglioli

09.30-09.45 Coffee break

09.45-11.00 **Theory Basics in microsurgery:** Lab Organization

C. Ferrari

Instruments F. Barica **Techniques in sutures:** Arterial suture G. Bert Venous suture

A. Occ Nervous suture Ρ.

#### 11.00-11.30 Theory Placenta model: anatomy and preparation S. Luzzi, M. Del Maestro

- 11.30-13.00 Laboratory activity Artificial models
- 13.15-14.00 Light lunch
- 14.00-18.00 Laboratory activity Placenta model dissection and microsutures techniques

all the Faculty

# **HANDS-ON COURSE ON MICROSURGICAL TECHNIQUES**

# **Tuesday 11th February 2020**

08.30-09.30 Theory Vessel choice in head and neck A. Baj Rat vascular anatomy S. Mauramati

Laboratory activity 09.30-13.00 Placenta model dissection and microsutures techniques all the Faculty

13.00-14.00 Light lunch 14.00-17.00 Laboratory activity Placenta model dissection and microsutures techniques all the Faculty

17.00-18.30 Rat model

# Wednesday 12th February 2020

alla	08.30-13.00	<b>Laborator</b> Rat mode
tino		
hini	13.00-14.00	Light lunch
Tos	14.00-18.00	<b>Laborator</b> Rat mode

18.00-18.30 Final remarks and ECM evaluation

# **ECM (Educazione Continua in Medicina)** ID 1777-273885

The following professional roles will receive Formation Credits upon attending to the course: MD fields of interest: Maxillofacial Surgery, Otorhinolaryngology, Neurosurgery, Plastic and reconstructive Surgery, Vascolar Surgery. **n. 36,6 ECM credits** have been pre-assigned.

# Laboratory activity

all the Faculty

ry activity all the Faculty


ry activity all the Faculty



# THROUGH THE TEMPORAL BONE: FROM RADIOLOGY TO MICROSURGERY

# Wednesday 12th February 2020

- 14.30-15.00 Participants registration
- Introduction of the course 15.00-15.30 M. Benazzo, R. Galzio, M. Manfrin
- 15.30-16.30 **Opening Lecture** Facial nerve paralysis in Otoneurosurgery J. Gavilán
- 16.30-17.00 Surgical and radiologic anatomy of the temporal bone P. Canzi, M. Manfrin, A. Simoncelli
- Surgical principles in 17.00-17.30 Otoneurosurgery S. Luzzi, I. Avato, M. Beltrame
- 17.30-18.00 Surgical and radiologic anatomy of the 7th c.n posterior tympanotomy Mohamed Kamal Mobashir, Mohamed Abdelmohsen Alnemr



### **THROUGH THE TEMPORAL BONE: FROM RADIOLOGY TO MICROSURGERY**

# **Thursday 13th February 2020**

08.00-13.00	Dissection on fresh temporal bone: mastoidectomy, skeletonization of the sigmoid sinus and of the middle fossa dura, exposure of the digastric ridge, antro-epitympanotomy
13.00-14.00	Light lunch
14.00-14:30	Surgical and radiologic anatomy of the endolymphatic sac and of the temporal bone blood vessels L. Bruschini, M. Del Maestro
14.30-18.00	Dissection on fresh temporal bone: identification of the tympanic segment of the 7th c.n. and of the chorda tympani, enlarged posterior tympanotomy, relational anatomy. Skeletonization of the semicircular canals and of the jugular bulb, endolymphatic

# Friday 14th February 2020

08.00-08.30	Surgical and radiologic anatomy of the labyrinth and of the internal auditory canal <b>E. Zanoletti, P. Canzi</b>
08.30-12.00	Dissection on fresh temporal bone: labyrinthectomy and translab approach; relational anatomy of the IAC.
12.00-12.30	Final remarks

sac decompression.

## 12th - 14th February 2020 **THROUGH THE TEMPORAL BONE: FROM RADIOLOGY TO MICROSURGERY**

The aim of the course is to provide a "full immersion experience" on microsurgery of the temporal bone, offering the opportunity to deal with the basic issues of this type of surgery thanks to a "step by step" dissection. A peculiarity of the Course is the chance of taking advantage of the radiologic evaluation of each sample in the pre-dissection phase, helped by specialised oto-neurosurgeons and neuroradiologists, in order to assimilate the basic principles of the temporal bone anatomy. Therefore, this course is designed for ENT or neurosurgeons who would like to approach the fascinating field of the temporal bone microsurgery.

# **COURSE DIRECTORS**

Marco Benazzo Chairman of Otorhinolaryngology Department University of Pavia

**Renato J. Galzio** Chairman of Neurosurgery Department University of Pavia

# FACULTY

Mohamed Abdelmohsen Alnemr, Il Cairo Irene Avato, Pavia Millo Achille Beltrame, Rovereto (TN) Luca Bruschini, Pisa Pietro Canzi, Pavia Mattia Del Maestro, Pavia Javier Gavilán, Madrid Mohamed Kamal Mobashir, Il Cairo Sabino Luzzi, Pavia Marco Lucio Manfrin, Pavia Anna Simoncelli, Pavia Elisabetta Zanoletti, Padova

# **REGISTRATION FEES**

1) HANDS-ON COURSE ON MICROSURGICAL **TECHNIQUES** € 800,00 VAT 22% included (€ 655,74+VAT)

2) THROUGH THE TEMPORAL BONE: FROM RADIOLOGY TO MICROSURGERY € 610,00 VAT 22% included (€ 500,00+VAT)

3) SPECIAL PRICE 1+2 € 1.220,00 VAT 22% included (€ 1.000,00+VAT)

The fee includes: congress kit, participation to scientific sessions, coffee breaks and light lunch, social dinner, certificate of attendance and ECM certificate for "Hands-on course on microsurgical techniques" only. Fresh anatomic preparation will be used during dissection and one Surgical kit for Laboratory activity will be available to every participant. Contact Bquadro secretariat for any need about accommodation.

#### REGISTRATION

All participants are required to register using the "online form" on www.bquadro-congressi.it and to pay via wire transfer.

#### **PAYMENT METHOD**

The wire transfer must be headed to: Bquadro Congressi S.r.l. Via S. Giovanni in Borgo, 4 - 27100 Pavia Bank INTESA SAN PAOLO - FILIALE PAVIA 2 C.so Garibaldi 52 – 27100 PAVIA IBAN: IT39E 03069 11304 1000 0000 3103 Codice BIC Swift: BCITITMM In "Cause" box please write: name, family name

and "Winter school course" ALL WIRE TRANSFER CHARGES ARE ON THE PARTICIPANT.

Registration without data for invoice issue or with wrong fee will not be considered valid. It is NOT possible to register by phone. The registration will be confirmed once we receive the payment. Each participant will be notified of invoice availability to the email address used to register. A PDF file of your copy of the invoice will be downloadable from <u>www.bquadro-congressi.it</u>

#### **PROVIDER & ORGANIZING SECRETARIAT**



**Bquadro Congressi srl** Via S. Giovanni in Borgo, 4 27100 Pavia Ph. +39 0382 302859 Fax +39 0382 27697 E-mail: bolla@bquadro-congressi.it



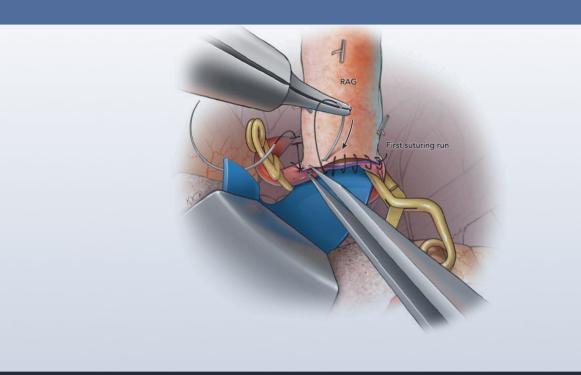


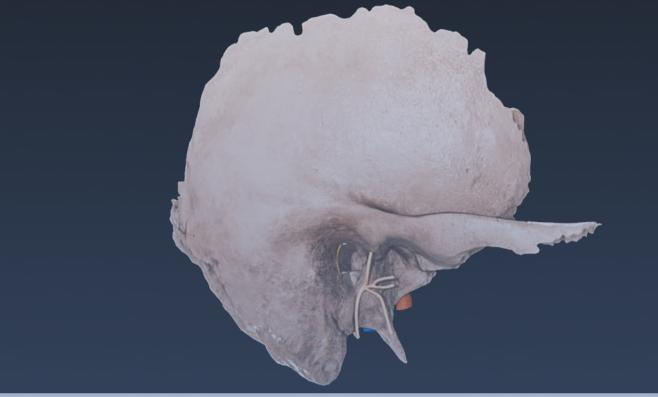


#### Sistema Socio Sanitario









# WINTER SCHOOL OF MICROSURGERY

## **HANDS-ON COURSE ON** MICROSURGICAL TECHNIQUES

10th – 12th February 2020

**THROUGH THE TEMPORAL BONE:** FROM RADIOLOGY TO MICROSURGERY

12th – 14th February 2020

# **COURSE VENUE**

Microsurgery experimental laboratory, -1 floor of Palazzo "Botta 2" c/o Polo Universitario del Cravino - University of Pavia, Via Ferrata 9/A

# 10th - 12th February 2020 **HANDS-ON COURSE ON MICROSURGICAL TECHNIQUES**

Many changes have occurred in the management of head and neck cancers in the last years. Contemporary head and neck oncology require a team approach that includes individual experienced in head and neck surgery, radiation oncology, medical oncology, pathologist, radiologist, nuclear medicine, psychologist. In the last years the reconstructive options has exploded largely due to advances in microvascular surgery. The first major step in head and neck reconstruction came with the development or regional flaps but the ability to transfer well-vascularized tissue from other parts of the body and to restore the vascularization through the anastomosis has allowed the surgeons to choose many reconstructions optimizing functional outcomes. For these reasons we designed these "hands-on" microsurgery where the participants could improve microsurgical ability in vessels anastomosis on animals and artificial models.

## **COURSE DIRECTORS**

#### Marco Benazzo

Chairman of Otorhinolaryngology Department University of Pavia

#### **Renato J. Galzio** Chairman of Neurosurgery Department University of Pavia

## FACULTY

Eran Alon, Tel Aviv Alessandro Baj, Milano Federico Baricalla, Savona Giulia Bertino, Pavia Federico Biglioli, Milan Mattia Del Maestro, Pavia **Cinzia Ferrari**, Pavia Sabino Luzzi, Pavia Simone Mauramati, Pavia Antonio Occhini, Pavia Pierluigi Tos, Milan Manfred Tschabitscher, Wien





#### SOCIETÁ ITALIANA DI MICROCHIRURGIA

PATRONAGES